
FRUIT OF THE SPIRIT CRAFT INSTRUCTIONS




Print page 1 of the template on colored paper.




Cut out each of the strips and stack them together.



Print page 2 of the template on green colored paper and cut out the leaf shapes.



Punch a hole in both ends of the stack of strips and one leaf. Secure a brad through both holes.



Fan open the strips to create the 3D fruit shape.

